

FedEx Shipping Marketplace Add-On V3.0.0

FedEx Shipping Marketplace Add-On provides the FedEx Shipping method for shipping the product. By using this, you can provide FedEx (Federal Express) shipping.

FedEx is widely acknowledged as a world-class company and now it is with the Marketplace.

Note – This module is an add-on to the Webkul's Multi Vendor Marketplace Module. So to use this module, you must have purchased and installed [Multi Vendor Marketplace](#).

Features

The admin can enable or disable the FedEx Shipping method.

The owner can allow the sellers to save his/her FedEx credentials.

The merchant can set the FedEx shipping method name that will be shown from the front side.

The admin can define the allowed methods and weight units.

The owner can set packaging type and drop off type.

The merchant can enable residential delivery.

The seller can download & print the FedEx label.

The dealer can add Invoice & Packing slip address, VAT, TAX information.

The seller can enter the tracking ID by which buyer can track their order.

The dynamic shipping method for freight calculation.

Ability to download Invoice and Shipping Slip easily.

Compatible with Marketplace Base Shipping Module.

Module Configuration

After the successful installation of the FedEx Shipping Marketplace Add-On, you will be able to see the configuration panel. Navigate through **Store-> Configuration ->Sales->Shipping Methods->Webkul Marketplace FedEx shipping.**

The screenshot shows the 'Configuration' page for 'Webkul Marketplace Fedex Shipping'. The left sidebar contains navigation links: DASHBOARD, MARKETPLACE MANAGEMENT, SALES, CATALOG, CUSTOMERS, MARKETING, CONTENT, REPORTS, STORES, and SYSTEM. The main configuration area includes the following fields:

- Enabled for Checkout** [website]: Yes (dropdown)
- Title** [store view]: Marketplace FedEx Shipping
- Account ID** [website]:
Please make sure to use only digits here. No dashes are allowed.
- Meter Number** [website]:
- Key** [website]:
- Password** [website]:
- Sandbox Mode** [website]: Yes (dropdown) ☐ Use system value
- Web-Services URL (Sandbox)** [website]: https://wsbeta.fedex.com:443/web-servi ☒ Use system value
- Packaging** [website]: Your Packaging (dropdown) ☒ Use system value
- Dropoff** [website]: Regular Pickup (dropdown) ☒ Use system value
- Weight Unit** [website]: Pounds (dropdown) ☒ Use system value

A 'Save Config' button is located in the top right corner.

Here, The Admin Will Enter/Select –

The **FedEx Account Id, Meter Number, Key, Password** for their account at FedEx.

The mode as **Sandbox**(testing) or **Production**(live) mode as required.

The **Packaging** type(a type of packaging typically used to ship products from your store).

Drop off typeset dropoff to the pick-up method that will be used for delivery).

The **Weight** unit(Set weight unit to the unit of measurement that is used in your locale).


Select the **Allowed Methods** types.

If **Allow sellers to Save FedEx Details** is “YES” then the seller can add FedEx details else select “NO”.

Displayed Error Message displays the error message when the shipping method is unavailable.

Set **Show Method if not applicable** to “Yes” or “No” as per your requirement and select the **Debug mode** to “Yes”.

Lastly, **save** the configuration by clicking the **save** button.



DASHBOARD

MARKETPLACE MANAGEMENT

SALES

CATALOG

CUSTOMERS

MARKETING

CONTENT

REPORTS

STORES

SYSTEM

Configuration

Save Config

Allowed Methods
[website]

Europe First Priority

1 Day Freight

2 Day Freight

2 Day

2 Day AM

3 Day Freight

Express Saver

Ground

First Overnight

Home Delivery

☐ Use system value

Hub ID
[website]

The field is applicable if the Smart Post method is selected.

Allow Sellers to Save FedEx Details
[store view]

Yes

Displayed Error Message
[store view]

This shipping method is currently unavailable for the selected address.

Show Method if Not Applicable
[website]

Yes

Debug
[website]

No

Webkul Marketplace DHL Shipping


How To Get FedEx Credentials?


For login click [here](#) and click [here](#) for creating an account on FedEx to get the required credentials.


Seller Management & Workflow

If the admin has set **Allow Seller to save FedEx Details** to “Yes” then the sellers can save their FedEx details under **Stores->Configuration->Sales->Webkul Marketplace FedEx Shipping** as shown below in the screenshot.

Manage FedEx Configuration



Search entire store here... 

 1

What's NewWomen ▾Men ▾Gear ▾Training ▾Sale

Marketplace Dashboard

Seller Profile

Create Attribute

New Products

My Products List

My Transaction List

Earnings

Manage Print PDF Header Info

Shipping Setting

Manage FedEx Shipping

My Order History

Customers

Review

My Account

My Orders

My Downloadable Products

My Wish List

Address Book

Account Information

Manage Fedex Configuration

Fedex Configuration

Save

Account ID: *

Please make sure to use only digits here. No dashes are allowed.

Meter Number: *

Key: *

Password: *

Shipping Setting

The seller will now add the shipping origin address to his account by navigating to **Shipping Setting** menu option as per the below image

What's NewWomenMenGearTrainingSale

Marketplace Dashboard
Seller Profile
Create Attribute
New Products
My Products List
My Transaction List
Earnings
Manage Print PDF Header Info
Shipping Setting
Manage Fedex Shipping
My Order History
Customers
Review

My Account
My Orders
My Downloadable Products
My Wish List

Address Book
Account Information
Stored Payment Methods

Origin Address

Shipping Origin Address

Save

Company

Maria Rodriguez

Phone Number *

+12027953213

Street Address *

11 Thomas Lane ,

City *

Los Angeles

State/Province *

California

Zip/Postal Code *

90017

Country *

United States

Manage Print PDF Header Info

The seller can set the Invoice & Shipping address, VAT, TAX information under **Marketplace -> Manage Print PDF Header Info** as shown below in the screenshot.

[What's New](#) [Women](#) [Men](#) [Gear](#) [Training](#) [Sale](#)[Marketplace Dashboard](#)[Seller Profile](#)[Create Attribute](#)[New Products](#)[My Products List](#)[My Transaction List](#)[Earnings](#)[Manage Print PDF Header Info](#)[Shipping Setting](#)[Manage Fedex Shipping](#)[My Order History](#)[Customers](#)[Review](#)[My Account](#)[My Orders](#)[My Downloadable Products](#)[My Wish List](#)[Address Book](#)

Manage Print PDF Header Info

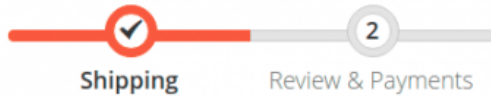
Invoice and Packing Slip Address/VAT/Tax Information

Maria Rodriguez
11 Thomas Lane,
Los Angeles, California
Zip Code: 90017
Contact: +12027953213

[Save Information](#)

Shipping Methods

When the buyer will place an order of seller's product, the buyer can see Marketplace FedEx Shipping under shipping methods like this screenshot.



Shipping Address

Veronica Costello
6146 Honey Bluff
Parkway
Calder, Michigan 49628-
7978
United States
(555) 229-3326


Ship Here

+ New Address

Veronica Costello
1st Street
Los Angeles, California
90001
United States
(555) 229-3326
[Edit](#)

Order Summary

1 Item in Cart

 Gym T-shirt
Qty: 1
\$100.00

Shipping Methods

- ☐ \$0.00 Table Rate Best Way
- ☐ \$5.00 Fixed Flat Rate
- ☒ \$12.07 Ground Marketplace FedEx Shipping

The buyer can see the selected shipping method under Order Review.

Payment Method

Check / Money order

☒ My billing and shipping address are the same

Maria Rodriguez
3107 Doctors Drive
Los Angeles, California 90017
United States
[+12027953213](#)

☒ I agree to the [Terms and Conditions](#) *

[Place Order](#)

[Apply Discount Code](#) ^

[Apply Discount](#)

Order Summary

Cart Subtotal	\$100.00
Shipping Marketplace FedEx Shipping - 2 Day	\$27.45
Order Total	\$127.45

1 Item in Cart

Ship To:

Maria Rodriguez
3107 Doctors Drive
Los Angeles, California 90017
United States
[+12027953213](#)

Shipping Method:

Marketplace FedEx Shipping - 2 Day

Copyright © 2013-present Magento, Inc. All rights reserved.

Note: In the Marketplace FedEx Shipping, the shipping rate will be calculated according to the seller’s product weight and seller origin address.

Vendor – Order Management

When the order is placed, the seller can see the order under “My Order History” as per the image below.

What's New

Women ▾

Men ▾

Gear ▾

Training ▾

Sale

Marketplace Dashboard

Seller Profile

Create Attribute

New Products

My Products List

My Transaction List

Earnings

Manage Print PDF Header Info

Shipping Setting

Manage Fedex Shipping

My Order History

Customers

Review

My Account

My Orders

My Order History

My Orders

Download All Invoice Slip

Download All Shipping Slip

Order Id	Date		Order Status	
<input type="text" value="Search by Order Id"/>	<input type="text" value="Date From"/>	<input type="text" value="Date To"/>	<div>All ▾</div>	<div>Submit</div>

Order #000000011

Gym T-shirt

Ordered: 1

View Order

Customer: Maria Rodriguez Date: 6/17/20

Order Total (Base)-
\$107.45 Order Total
(Purchased)- **\$107.45**

PENDING

Order #000000010

T-shirt

Ordered: 1

View Order

PENDING

Now click on the View Order to see the details for the Order as shown below.

[Marketplace Dashboard](#)
[Seller Profile](#)
[Create Attribute](#)
[New Products](#)
[My Products List](#)
[My Transaction List](#)
[Earnings](#)
[Manage Print PDF Header Info](#)
[Shipping Setting](#)
[Manage Fedex Shipping](#)
[My Order History](#)
[Customers](#)
[Review](#)
[My Account](#)
[My Orders](#)
[My Downloadable Products](#)
[My Wish List](#)
[Address Book](#)
[Account Information](#)

View Order Details

Manage Order #0000000011

PENDING

Jun 17, 2020, 5:55:35 PM

[Ship](#)
[Invoice](#)
[Send Email](#)
[Cancel Order](#)
[Print](#)

Items Ordered

Product Name	SKU	Price	Qty	Total Price	Admin Commission	Vendor Total	Subtotal
Simple Product	Simple Product	\$100.00	Ordered: 1	\$100.00	\$20.00	\$80.00	\$100.00

Subtotal \$100.00

Shipping & Handling \$27.45

Discount \$0.00

Total Tax \$0.00

Total Ordered Amount \$127.45

After selecting the checkbox (**Create Shipping Label**) you will proceed to the create package page. And there you have to set the package container dimension for the product that is to be shipped.

Then after filling details of the package then click on the “Add the selected product(S) to package” and add your product and then save it.

Create Packages

Cancel

Save

Add Package

Package 1

Add Selected Product(s) to Package

Type

Total Weight

Length

Width

Height

FedEx Env

10

kg

15

12

8

cm

	Product Name	Weight	Qty Ordered	Qty
<input type="checkbox"/>	Gym T-shirt	10.0000	1	<input type="text" value="1"/>

Once the seller has added selected products to package and saved it, then the shipment has been created then on my order details page he/she will generate an invoice, then the seller will able to see complete order details as shown below.

My Transaction List

Earnings

Manage Print PDF Header Info

Shipping Setting

Manage Fedex Shipping

My Order History

Customers

Review

My Account

My Orders

My Downloadable Products

My Wish List

Address Book

Account Information

Stored Payment Methods

My Product Reviews

Newsletter Subscriptions

Credit Memo

Send Email

Print

Items Ordered

Invoices

Shipments

Product Name	SKU	Price	Qty	Total Price	Admin Commission	Vendor Total	Subtotal
Simple Product	Gym T-shirt	\$100.00	Ordered: 1 Invoiced: 1 Shipped: 1	\$100.00	\$20.00	\$80.00	\$100.00
Subtotal							\$100.00
Shipping & Handling							\$27.45
Discount							\$0.00
Total Tax							\$0.00
Total Ordered Amount							\$127.45
Total Vendor Amount							\$107.45
Total Admin Commission							\$20.00

Compare Products

You have no items to compare.

Recently Ordered

☐ Simple Product

Buyer Information

Customer Name : Maria Rodriguez
Email : maria.rodriguez@example.com

Order Information

Shipping Information –

Here Seller can view the Shipment Details of the product and also can Print, Download the shipment label. Also can even send the Tracking information of the product.

Marketplace Dashboard

Seller Profile

Create Attribute

New Products

My Products List

My Transaction List

Earnings

Manage Print PDF Header Info

Shipping Setting

Manage Fedex Shipping

My Order History

Customers

Review

My Account

My Orders

My Downloadable Products

My Wish List

Address Book

Account Information

Stored Payment Methods

My Product Reviews

Newsletter Subscriptions

View Shipment Details

Shipment #0000000004

Jun 17, 2020, 6:31:31 PM

Create Shipping Label...Print ShipmentSend Tracking Information

Order Information

Order # 000000011

Order Status : Complete

Order Date : Jun 17, 2020, 5:55:35 PM

Buyer Information

Customer Name : Maria Rodriguez

Email : maria.rodriguez@example.com

Address Information

Billing Address

Maria Rodriguez Rodriguez

3107 Doctors Drive

Los Angeles, California, 90017

United States

T: +12027953213

Shipping Address

Maria Rodriguez Rodriguez

3107 Doctors Drive

Los Angeles, California, 90017

United States

T: +12027953213

Payment & Shipping Method

Payment Information

Check / Money order

Shipping and Tracking Information

Marketplace FedEx Shipping - 2 Day

FedEx Labels

The seller can click on FedEx Shipment Slip and then the label will get downloaded as shown below.

FedEx labels:

ORIGIN ID:AVXA	123456	SHIP DATE: 18SEP18
JOHN DOE		ACTWGHT: 1.00 LB
1500 E GAGE AVE		CAD: 118993051WMSX13200
LOS ANGELES, CA 90001		
UNITED STATES US		
TO JOHN DOE		BILL SENDER
1ST STREET **TEST LABEL - DO NOT SHIP** LOS ANGELES CA 90001 (555) 121-2444 REF: ORDER #000000323 P1 INV: PO: DEPT:		
552J11/F78G/DCA5		
 		
THU - 20 SEP 4:30P ** 2DAY ** TRK# 7946 2561 1338 0201 92 AVXA 90001 CA-US LAX 		

Also, The seller can download the **Shipping and Invoice slip** very easily. In this slip, you can also see the company logo and address, vat, tax information which is entered by the seller under **Manage Print PDF Header Info**.

Packaging Slip:

Los Angeles, California
Zip Code: 90017
Contact: +12027953213

Packing Slip # 000000004
Order # 000000011
Order Date: Jun 17, 2020

Sold to:

Maria Rodriguez
Rodriguez
3107 Doctors Drive
Los Angeles, California, 90017
United States
T: +12027953213

Ship to:

Maria Rodriguez
Rodriguez
3107 Doctors Drive
Los Angeles, California, 90017
United States
T: +12027953213

Payment Method

Check / Money order

Shipping Method:

Marketplace FedEx Shipping - 2 Day

(Total Shipping Charges \$27.45)

Title	Number
2 Day (Fedex)	12369854
Marketplace FedEx Shipping	12369854

Invoice Slip:

Los Angeles, California
Zip Code: 90017
Contact: +12027953213

Packing Slip # 000000004
Order # 000000011
Order Date: Jun 17, 2020

Sold to:

Maria Rodriguez
Rodriguez
3107 Doctors Drive
Los Angeles, California, 90017
United States
T: +12027953213

Ship to:

Maria Rodriguez
Rodriguez
3107 Doctors Drive
Los Angeles, California, 90017
United States
T: +12027953213

Payment Method

Check / Money order

Shipping Method:

Marketplace FedEx Shipping - 2 Day

(Total Shipping Charges \$27.45)

Title	Number
2 Day (Fedex)	12369854
Marketplace FedEx Shipping	12369854

Sellers can also download the PDF of shipping slips and Invoice under **Marketplace ->My Order History ->View Order-> Shipment**. For more details check the below given the screenshot below:

Account Information

Stored Payment Methods

My Product Reviews

Newsletter Subscriptions

Compare Products

You have no items to compare.

Recently Ordered

☐ Simple Product

Add to CartView All

My Wish List

You have no items in your wish list.

Payment & Shipping Method

Payment Information

Check / Money order

Shipping and Tracking Information

Webkul Federal Express - 2 Day

[Track this shipment](#)

Carrier	Title	Number	Action
Custom Value	2 Day (Fedex)	12369854	
Marketplace FedEx Shipping	Webkul Federal Express	12369854	
Custom ▾			Add

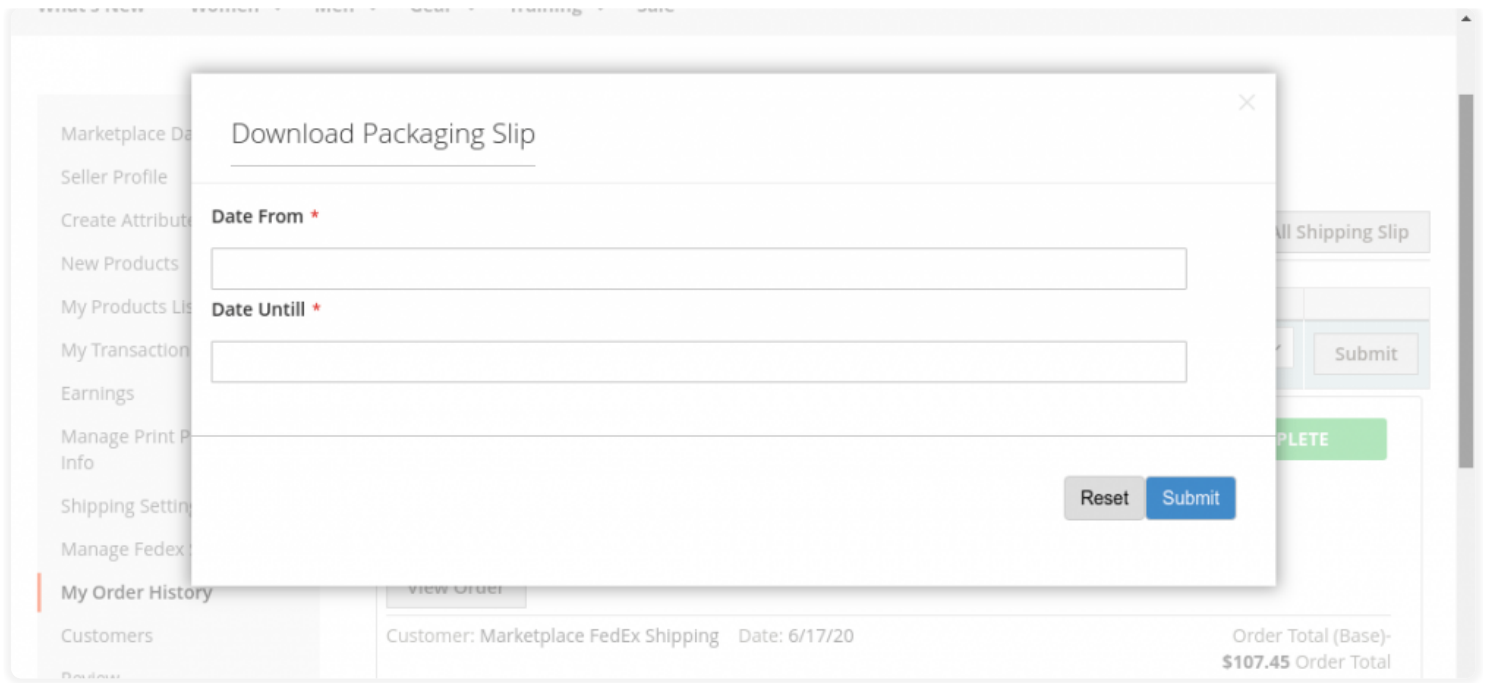
Items Shipped

Product Name	SKU	Qty Shipped
Simple Product	Simple Product	1

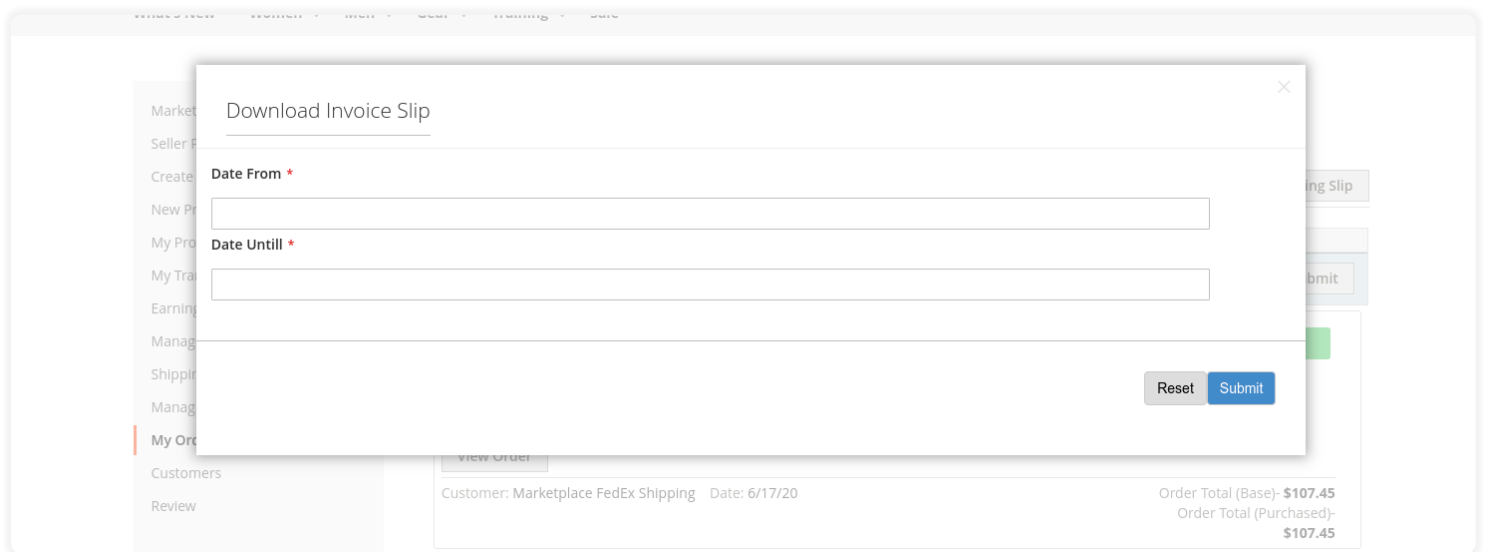
[« Back To My Orders](#)

After clicking on the Download option, a pop-up window will open up. Here you will enter date until which you want to download shipping and invoice slip.

Shipping:



Invoice:



That is all for the **FedEx Shipping Marketplace Add-On**.

If you still have any issue feel free to add a ticket or let us know your views to make the module better at webkul.uvdesk.com