

FedEx Shipping Marketplace Add-On

Marketplace FedEx Shipping module provides FedEx Shipping method for shipping the product. By using this, you can provide FedEx (Federal Express) shipping. FedEx is widely acknowledged as a world-class company and now it is with the Marketplace.

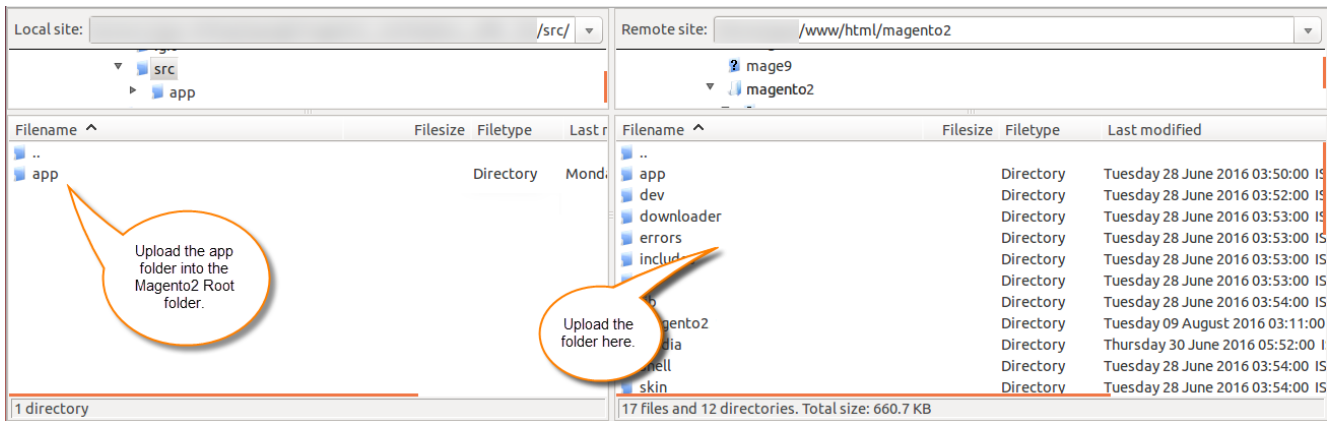
Marketplace FedEx Shipping is an add-on of **Marketplace** module. To use this add-on you must have installed the marketplace in the first place.

Features Of Marketplace FedEx Shipping

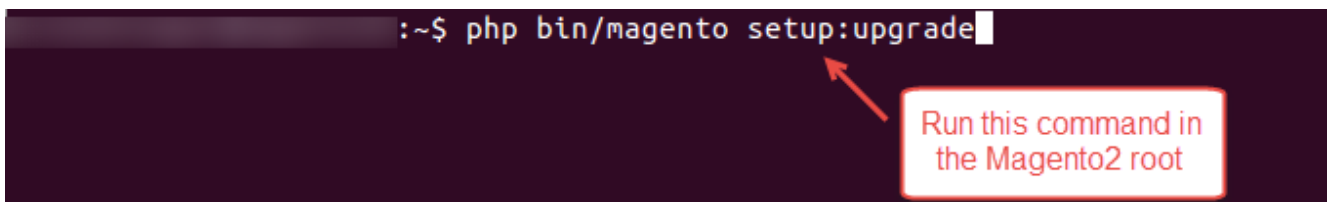
- The admin can enable or disable FedEx Shipping method.
- The admin can allow the sellers to save his/her Fedex credentials.
- The admin can set the FedEx shipping method name that will be shown from front side.
- The admin can define the allowed methods and weight units.
- The admin can set packaging type and drop off type.
- The admin can enable residential delivery.
- The seller can download & print the FedEx label.
- The seller can add Invoice & Packing slip address, VAT, TAX information.
- The seller can enter the tracking ID by which buyer can track their order.
- Dynamic shipping method for freight calculation.
- Ability to download Invoice and Shipping Slip easily.

Installation Of Marketplace FedEx Shipping

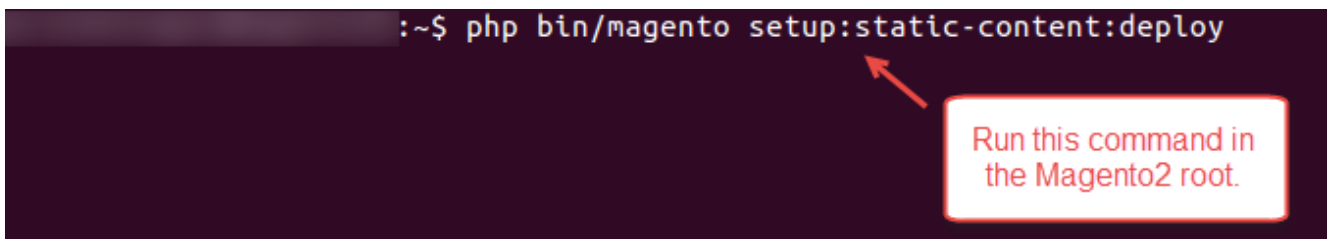
Customers will get a **zip folder** and they have to extract the contents of this zip folder on their system. The extracted folder has a **src** folder, inside the src folder you have the **app** folder. You need to transfer this **app** folder into the root directory on the server as shown below.



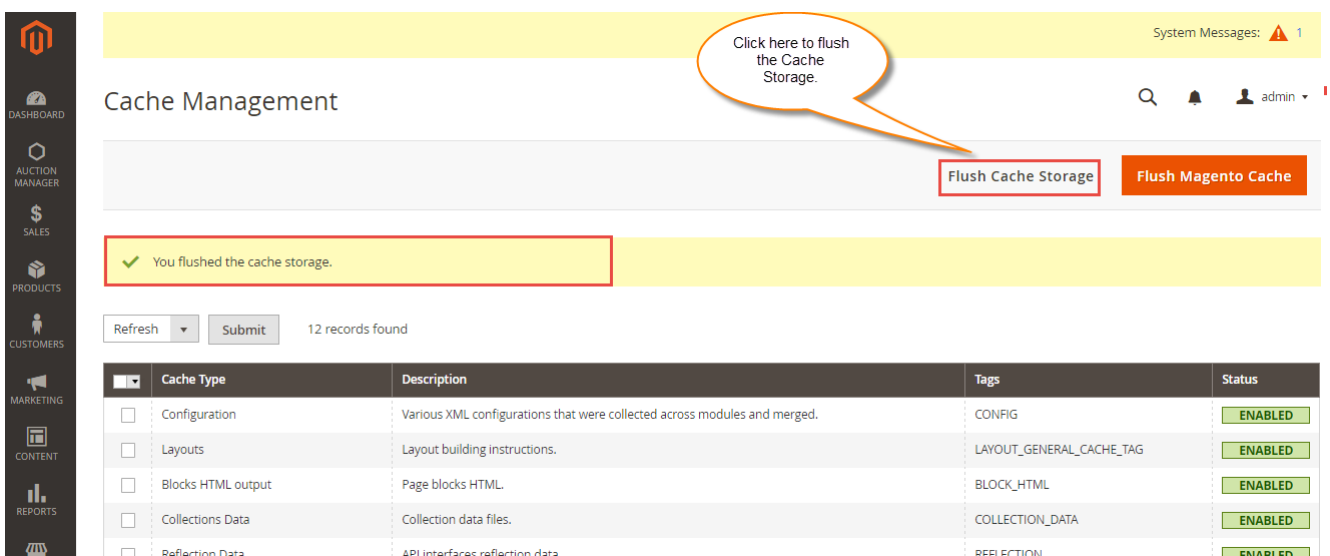
After the successful installation, you have to run the command on Magento2 root directory- **“php bin/magento setup:upgrade”**



Also, run this command into the Magento2 Root- **“php bin/magento setup:static-content:deploy”** You can refer the below screenshot.



After running the commands, you have to flush the cache from Magento admin panel by navigating through->**System->Cache management** as shown below.



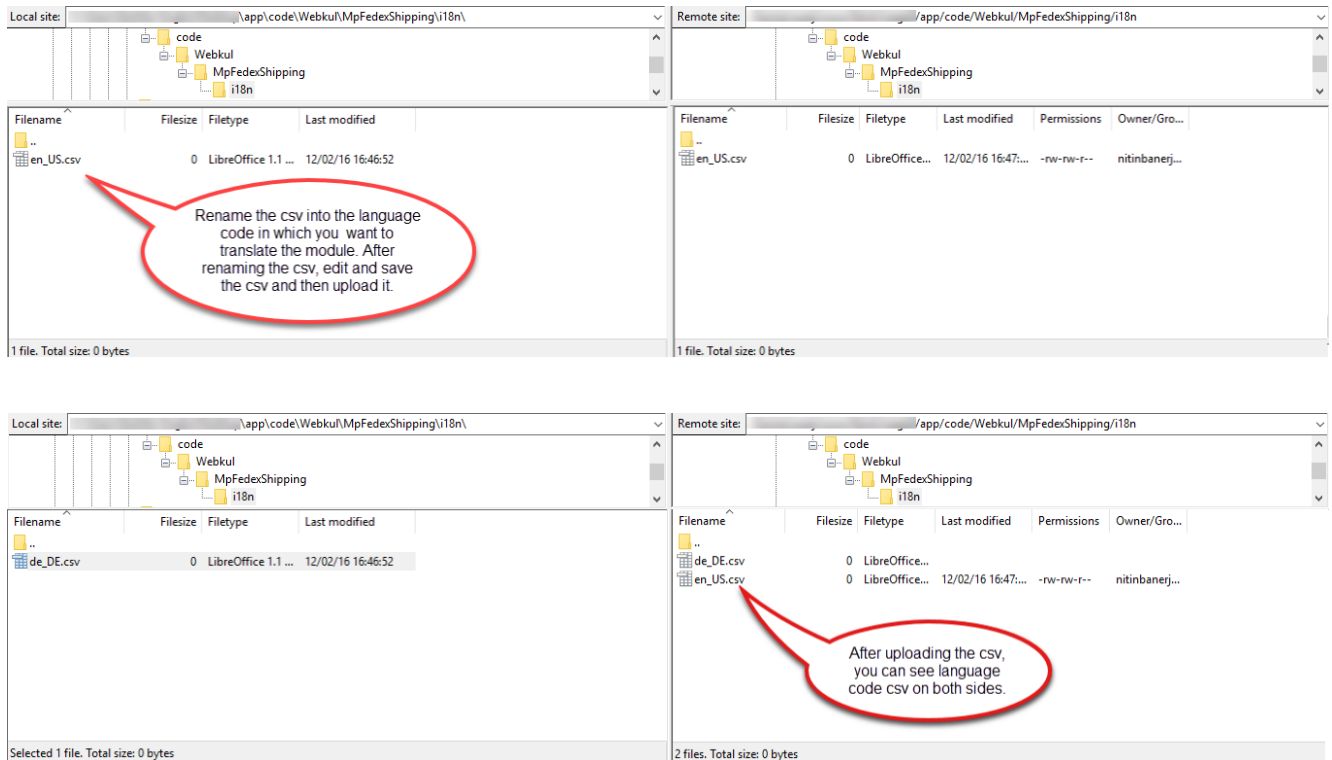
Configuration For Multi-lingual Support

For the **multilingual** support, admin will navigate through **Store->Configuration->General ->Locale Options** and select the **locale** as German (the language into which admin want to translate his store content).

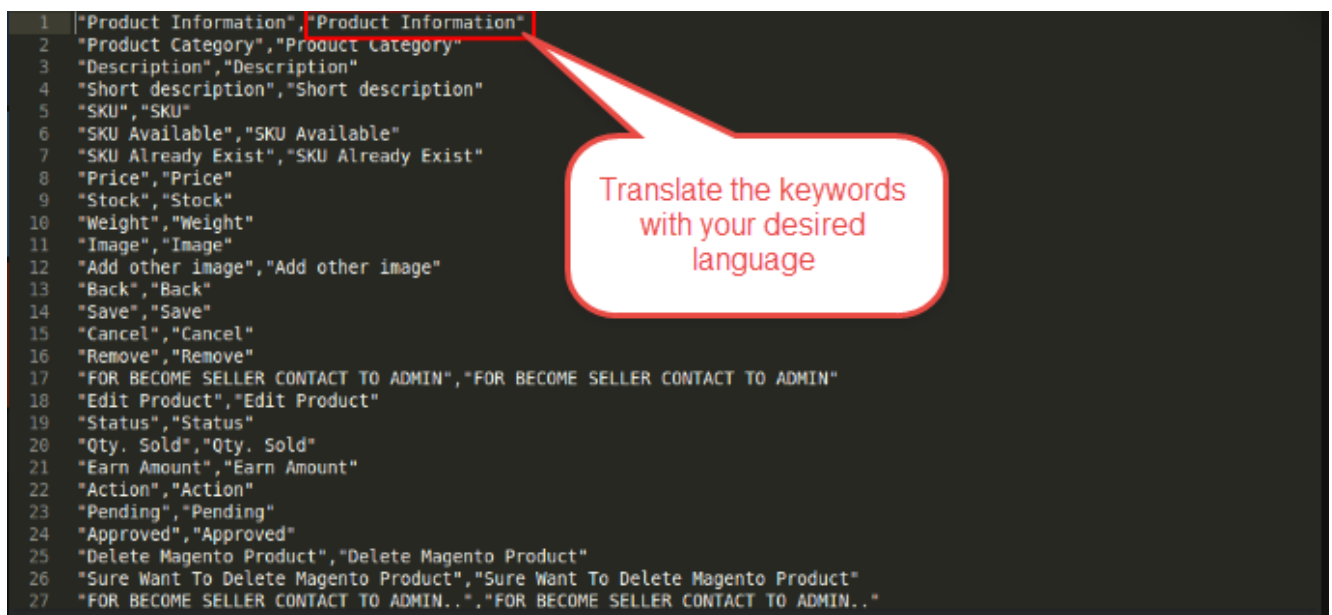
The screenshot shows the Magento 2 Configuration interface. On the left sidebar, the 'General' option is highlighted with a red box. The main content area shows the 'Locale Options' section. The 'Locale' dropdown is highlighted with a red box, and a callout bubble points to it with the text: 'Here store selected locale option is German, move CSV file inside magento>app>locale>de_DE'. Other options visible include 'Timezone' (GMT (UTC)), 'Weight Unit' (lbs), 'First Day of Week' (Sunday), and 'Weekend Days' (Sunday, Monday, Tuesday, Wednesday, Thursday, Friday, Saturday).

Marketplace FedEx Shipping Translation

If a user wants to translate their module from English to German then they need to follow the path **app/code/Webkul/MpFedexShipping/i18n** in their unzipped MpFedexShipping folder and will get a CSV file with name "en_US.csv". Now they will rename that CSV as "de_DE.csv" and translate all right side content after the comma in the German language. After editing the CSV, save it and then upload it to the path **app/code/Webkul/MpFedexShipping/i18n** where they have installed on the server. The module will get translated into the German Language. It supports both **RTL** and **LTR** languages.



The user can edit the CSV like the image below.



Configuration Of Marketplace FedEx Shipping

After the successful installation of the Marketplace FedEx Shipping module you will be able to see the configuration panel under **Store-> Configuration ->Sales->Shipping Methods**.

Here the admin will fill the details for the Fedex default module like - **Account ID, Meter No., Key, Password, Sandbox Mode, Packaging Type, Drop Off, Weight Unit, Residential Delivery** and **Allowed Methods** as shown below in the screenshot.

Configuration

Store View: Default Config

Save Config

WEBKUL

GENERAL

CATALOG

CUSTOMERS

SALES

Sales

Sales Emails

PDF Print-outs

Tax

Checkout

Shipping Settings

Multishipping Settings

Shipping Methods

Google API

Payment Methods

SERVICES

ADVANCED

Free Shipping

Fiat Rate

Table Rates

UPS

USPS

FedEx

DHL

Webkul Marketplace FedEx Shipping

Enabled for Checkout

No

[WEBSITE]

Title

Federal Express

[WEBSITE]

Account ID

Please make sure to use only digits here. No dashes are allowed.

[WEBSITE]

Meter Number

[WEBSITE]

Key

[WEBSITE]

Password

[WEBSITE]

Sandbox Mode

No

[WEBSITE]

Web-Services URL (Production)

https://ws.fedex.com:443/web-services/

[WEBSITE]

Packages Request Type

Divide to equal weight (one request)

[WEBSITE]

Packaging

Your Packaging

[WEBSITE]

Dropoff

Regular Pickup

[WEBSITE]

Weight Unit

Pounds

[WEBSITE]

Maximum Package Weight (Please consult your shipping carrier for maximum supported shipping weight)

150

[WEBSITE]

Calculate Handling Fee

Fixed

[WEBSITE]

Handling Applied

Per Order

[WEBSITE]

Handling Fee

[WEBSITE]

Residential Delivery

No

[WEBSITE]

Allowed Methods

Europe First Priority
1 Day Freight
2 Day Freight
2 Day
2 Day AM
3 Day Freight
Express Saver
Ground
First Overnight
Home Delivery

[WEBSITE]

Hub ID

The field is applicable if the Smart Post method is selected.

[WEBSITE]

Free Method

Ground

[WEBSITE]

Free Shipping Amount Threshold

Disable

[WEBSITE]

Free Shipping Amount Threshold

[WEBSITE]

Displayed Error Message

This shipping method is currently unavailable. If you would like to ship using this shipping method, please contact us.

[STORE VIEW]

Ship to Applicable Countries

All Allowed Countries

[WEBSITE]

Ship to Specific Countries

Afghanistan
Åland Islands
Albania
Algeria
American Samoa
Andorra
Angola
Anguilla
Antarctica
Antigua and Barbuda

[WEBSITE]

Debug

No

[WEBSITE]

Show Method if Not Applicable

No

[WEBSITE]

Sort Order

[WEBSITE]

Enter your FedEx Settings like Account ID, Meter Number, Key, Password

Select Sandbox Mode, Packaging, Drop-off, Weight Unit

Select The Residential Delivery and Allowed Methods

After this you will have to configure **Marketplace FedEx Shipping** Settings as shown below in the screenshot.

The screenshot shows the 'Webkul Marketplace Fedex Shipping' configuration page. The left sidebar contains navigation links: DASHBOARD, MARKETPLACE MANAGEMENT, SALES, PRODUCTS, CUSTOMERS, MARKETING, CONTENT, REPORTS, and a home icon. The main configuration area includes the following fields and callouts:

- Enabled for Checkout:** A dropdown menu set to 'Yes'. Callout: 'Select "Yes" To Enable the method on FrontEnd.'
- Title:** A text input field containing 'Webkul FedEx Shipping'. Callout: 'Enter The Title for Shipping.'
- Method Title:** A text input field containing 'Webkul Marketplace Fedex Shipping'. Callout: 'Enter Method Title here.'
- Allow Sellers to Save FedEx Details:** A dropdown menu set to 'Yes'. Callout: 'Allow Sellers to Save FedEx'.
- Displayed Error Message:** A text area containing 'This shipping method is currently unavailable. If you would like to ship using this shipping method, please contact us.' Callout: 'Set the Display Error Message, If Method is not currently available.'
- Show Method if Not Applicable:** A dropdown menu set to 'Yes'. Callout: 'Select "Yes" to Show Method If Not Applicable.'
- Debug:** A dropdown menu set to 'Yes'. Callout: 'Select "Yes" To Debug.'

There are also view toggles for '[STORE VIEW]' and '[WEBSITE]' on the right side of the form.

Select **"Yes"** to Enable this method for checkout, set the **Title** and **Method Title** for the shipping method. For **"Allow sellers to Save Fedex Details"** Select **"Yes"** if you want that the sellers should be able to save the Fedex details. Enter the display message to be displayed if the method is not currently available. Set show Method if not applicable to **"Yes"** or **"No"** as per your requirement and select the debug mode to **"Yes"**.

Front End Seller Management and Workflow

If Marketplace FedEx Shipping module is enable then seller can set the Invoice & Shipping address, VAT, TAX information under **Marketplace -> Manage Print PDF Header Info** as shown below in the screenshot.

Marketplace Dashboard

Seller Profile

Create Attribute

New Products

My Products List

My Transaction List

Manage Print PDF Header Info

Manage Fedex Shipping

My Order History

Account Dashboard

Account Information

Address Book

My Downloadable Products

Manage Print PDF Header Info

Invoice and Packing Slip Address/VAT/Tax Information

Webkul Software Private Limited
A-67, Noida, India
Vat-xyz & Tax-xyz

Save Information

Click To Save the Information.

Enter the Invoice and Packaging Information here.

If admin has set **Allow Seller to save Fedex Details** to “**Yes**” then the sellers can save their fedex details under **Stores->Configuration->Sales->Webkul Marketplace Fedex Shipping** as shown below in the screenshot.

Mobiles

Marketplace Dashboard

Seller Profile

Create Attribute

New Products

My Products List

My Transaction List

Manage Print PDF Header Info

Manage Fedex Shipping

My Order History

Account Dashboard

Account Information

Address Book

Manage Fedex Configuration

Fedex Configuration

Enter Account ID.

Enter Meter Number.

Enter the Key.

Enter Password.

Click To Save Configuration.

Save

Account ID: *

Please make sure to use only digits here. No dashes are allowed.

Meter Number: *

Key: *

Password: *

When buyer will place an order of seller’s product , buyer can see Marketplace Fedex under shipping methods like this screenshot.

Shipping Address

☒

John Doe
43514 Christy Street,43514
CHRISTY ST
FREMONT, California 94538

8457953245

John Doe
RICHARDSON HWY
FAIRBANKS, Alaska 99701-9212


4578965428

Ship Here

+ New Address

Order Summary

1 Item in Cart

	<p>lphone 6s</p> <p>Qty: 1</p>	\$100.00
-------------------------------------------------------------------------------------	--------------------------------	----------

Shipping Methods

- ☐ \$7.17 Ground Webkul Fedex Shipping
- ☐ \$14.94 Express Saver Webkul Fedex Shipping
- ☒ \$15.81 2 Day Webkul Fedex Shipping
- ☐ \$18.18 2 Day AM Webkul Fedex Shipping
- ☐ \$23.68 Priority Overnight Webkul Fedex Shipping
- ☐ \$24.01 Standard Overnight Webkul Fedex Shipping
- ☐ \$54.50 First Overnight Webkul Fedex Shipping
- ☐ \$5.00 Fixed Flat Rate

Select
Marketplace
Fedex
Shipping.

Click Next
To
Proceed
Further.

Next

Buyer can see selected shipping method under Order Review.

Payment

Check / Money order

☒ My billing and shipping address are the same

John Doe
43514 Christy Street, 43514 CHRISTY ST
FREMONT, California 94538

8457953245

Click here
To Place
Order.

Place Order

Apply Discount Code ^

Enter discount code

Apply Discount

Order Summary

Cart Subtotal	\$100.00
Shipping	\$15.81
Webkul FedEx Shipping - 2 Day	

Order Total **\$115.81**

1 Item in Cart ^



Iphone 6s
Qty: 1

\$100.00

Ship To:

John Doe
43514 Christy Street, 43514 CHRISTY ST
FREMONT, California 94538

8457953245

Shipping Method:

Webkul FedEx Shipping - 2 Day

Buyer Will be
able to see the
Shipping Method
here on the
Order Review
Page.

Note:

In Marketplace FedEx Shipping module, shipping rate will be calculated according to seller's product weight and seller origin address.

Marketplace FedEx Shipping Order Management

When the order is placed, the seller can see the order under "My Order History" as per the image below.

Marketplace Dashboard

Seller Profile

Create Attribute

New Products

My Products List

My Transaction List

Manage Print PDF Header Info

Manage Fedex Shipping

My Order History

Account Dashboard

Account Information

Address Book

My Downloadable Products

My Order History

Download All Invoice Slip

Download All Shipping Slip

Order Id	Date	Order Status	
<input type="text" value="Search by Order Id"/>	<input type="text" value="Date From"/>	<input type="text" value="Date To"/>	<div>All</div> <div>Submit</div>

Order #000000004

Iphone 6s X 1

View

PENDING

Customer: John Doe Date: 6/27/16

Order Total- \$80.00

Order #00000

Iphone 6s X 1

View

PROCESSING

Customer: John Doe Date: 6/27/16

Order Total- \$80.00

Now click on the View Order to see the details for the Order as shown below.

Mobiles

Marketplace Dashboard
 Seller Profile
 Create Attribute
 New Products
 My Products List
 My Transaction List
 Manage Print PDF Header Info
 Manage Fedex Shipping
My Order History

Account Dashboard
 Account Information
 Address Book
 My Downloadable Products
 My Orders
 Newsletter Subscriptions
 Billing Agreements
 My Product Reviews
 My Wish List

View Order Details

Manage Order #0000000004

PENDING

Jun 27, 2016, 2:19:25 PM

Seller can create
 Invoice, generate
 Shipment, cancel
 order & send email
 to customer.

[Ship](#) [Invoice](#) [Send Email](#) [Cancel Order](#) [Print](#)

Items Ordered

Product Name	SKU	Price	Qty	Total Price	Admin Commission	Vendor Total	Subtotal
Iphone 6s	Iphone 6s	\$100.00	Ordered: 1	\$100.00	\$20.00	\$80.00	\$100.00
							Subtotal \$100.00
							Shipping & Handling \$15.81
							Total Tax \$0.00
							Total Ordered Amount \$115.81
							Total Vendor Amount \$95.81
							Total Admin Commission \$20.00

Compare Products

You have no items to compare.

My Wish List

You have no items in your wish list.

Buyer Information

Customer Name : John Doe
 Email : test@webkul.com

Order Information

Shipping Address

John Doe
 Webkul
 43514 Christy Street
 43514 CHRISTY ST
 FREMONT, California, 94538
 United States
 T: 8457953245

Shipping Method

Webkul Fedex Shipping - 2 Day

☒ Generate Fedex Label

2 Day (Fedex)

Tracking Number

Billing Address

John Doe
 Webkul
 43514 Christy Street
 43514 CHRISTY ST
 FREMONT, California, 94538
 United States
 T: 8457953245


Payment Method

Check / Money order

When this
 check-box is
 ticked you can
 generate the
 Fedex Label.

[« Back To My Orders](#)

Privacy and Cookie Policy
 Search Terms
 Contact Us
 Advanced Search
 Marketplace

 Enter your email address
[Subscribe](#)

Once the seller generates the shipment and invoice, seller will be able to see complete order details as shown below.

Mobiles

Marketplace Dashboard
 Seller Profile
 Create Attribute
 New Products
 My Products List
 My Transaction List
 Manage Print PDF Header Info
 Manage Fedex Shipping

My Order History

Account Dashboard
 Account Information
 Address Book
 My Downloadable Products
 My Orders
 Newsletter Subscriptions
 Billing Agreements
 My Product Reviews
 My Wish List

View Order Details**Manage Order #0000000004**

COMPLETE

Jun 27, 2016, 2:19:25 PM

[Credit Memo](#) [Send Email](#) [Print](#)

Items Ordered

Invoices

Shipments

 Click here to
 See Order
 Invoice and
 Shipment
 details.

Product Name	SKU	Price	Qty	Total Price	Admin Commission	Vendor Total	Subtotal
Iphone 6s	Iphone 6s	\$100.00	Ordered: 1 Invoiced: 1 Shipped: 1	\$100.00	\$20.00	\$80.00	\$100.00

Subtotal	\$100.00
Shipping & Handling	\$15.81
Total Tax	\$0.00
Total Ordered Amount	\$115.81
Total Vendor Amount	\$95.81
Total Admin Commission	\$20.00

Compare Products

You have no items to compare.

My Wish List

You have no items in your wish list.

Buyer Information

Customer Name : John Doe
 Email : test@webkul.com

 Shipping
 Method

Order Information

Shipping Address

John Doe
 Webkul
 43514 Christy Street
 43514 CHRISTY ST
 FREMONT, California, 94538
 United States
 T: 8457953245

Shipping Method

Webkul Fedex Shipping - 2 Day

Billing Address


John Doe
 Webkul
 43514 Christy Street
 43514 CHRISTY ST
 FREMONT, California, 94538
 United States
 T: 8457953245

Payment Method

Check / Money order

[« Back To My Orders](#)

Privacy and Cookie Policy
 Search Terms
 Contact Us
 Advanced Search
 Marketplace

 Enter your email address
[Subscribe](#)**Shipping Information -**



Mobiles

Marketplace Dashboard
Seller Profile
Create Attribute
New Products
My Products List
My Transaction List
Manage Print PDF Header Info
Manage FedEx Shipping
My Order History

Account Dashboard
Account Information
Address Book
My Downloadable Products
My Orders
Newsletter Subscriptions
Billing Agreements
My Product Reviews
My Wish List

Compare Products

You have no items to compare.

My Wish List

You have no items in your wish list.

View Shipment Details

Shipment #000000002

Jun 27, 2016, 2:41:55 PM

Fedex Shipment Slip Print Shipment Send Tracking Information

Order & Buyer Information

Order # 000000004

Order Status : Complete
Order Date : Jun 27, 2016, 2:19:25 PM

Buyer Information

Customer Name : John Doe
Email : test@webkul.com

Seller can print the
Fedex Shipment
Slip, Send Tracking
Information to the
Seller & Print
Shipment.

Address Information

Billing Address

John Doe
Webkul
43514 Christy Street
43514 CHRISTY ST
FREMONT, California, 94538
United States
T: 8457953245

Shipping Address

John Doe
Webkul
43514 Christy Street
43514 CHRISTY ST
FREMONT, California, 94538
United States
T: 8457953245

Shipping and
tracking
Information.

Payment & Shipping Method

Payment Information

Check / Money order

Shipping and Tracking Information

Webkul Fedex Shipping - 2 Day

Carrier	Tracking Number
2 Day (Fedex)	794608862982

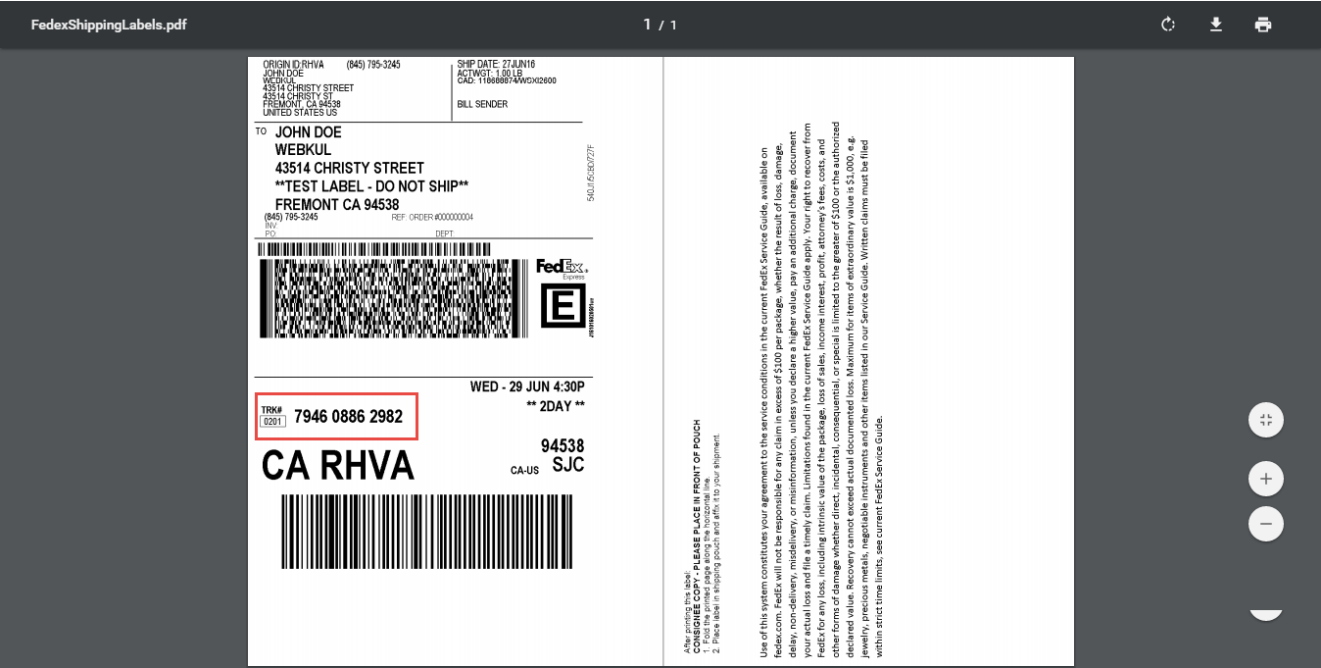
Items Shipped

Product Name	Price	Qty	Total Price	Admin Commission	Vendor Total	Subtotal
Iphone 6s	\$100.00	Ordered: 1 Invoiced: 1 Shipped: 1	\$100.00	\$20.00	\$80.00	\$100.00
Subtotal						\$100.00
Shipping & Handling						\$15.81
Total Tax						\$0.00
Total Ordered Amount						\$115.81
Total Vendor Amount						\$95.81
Total Admin Commission						\$20.00

[« Back To My Orders](#)

Seller can click on FedEx Shipment Slip and then the label will get downloaded as shown below.

FedEx labels:



Seller can download the **Shipping and Invoice slip** very easily. In this slip you can also see the company logo and address, vat, tax information which is entered by seller under **Manage Print PDF Header Info**.

Packaging Slip:

Packing Slip # 000000002 Order # 000000004 Order Date: Jun 27, 2016						
Sold to:		Ship to:				
John Doe Webkul 43514 Christy Street 43514 CHRISTY ST FREMONT, California, 94538 United States T: 8457953245		John Doe Webkul 43514 Christy Street 43514 CHRISTY ST FREMONT, California, 94538 United States T: 8457953245				
Payment Method		Shipping Method:				
Check / Money order		Webkul Fedex Shipping - 2 Day (Total Shipping Charges \$15.81) <table><tr><td>Title</td><td>Number</td></tr><tr><td>2 Day (Fedex)</td><td>794608862982</td></tr></table>	Title	Number	2 Day (Fedex)	794608862982
Title	Number					
2 Day (Fedex)	794608862982					
Qty	Products	SKU				
1	Iphone 6s	Iphone 6s				

Invoice Slip:

Invoice # 000000001 Order # 000000004 Order Date: Jun 27, 2016	
Sold to:	Ship to:
John Doe Webkul 43514 Christy Street 43514 CHRISTY ST FREMONT, California, 94538 United States T: 8457953245	John Doe Webkul 43514 Christy Street 43514 CHRISTY ST FREMONT, California, 94538 United States T: 8457953245
Payment Method	Shipping Method:
Check / Money order	Webkul Fedex Shipping - 2 Day (Total Shipping Charges \$15.81)

Products	SKU	Price	Qty	Tax	Subtotal
Iphone 6s	Iphone 6s	\$100.00	1	\$0.00	\$100.00
					Subtotal:
					\$100.00
					Shipping & Handling:
					\$15.81
					Estimated Total:
					\$115.81

Sellers can also download the PDF of shipping slips and Invoice under **Marketplace ->My Order History** as shown below in the screenshot below.

Marketplace Dashboard
Seller Profile
Create Attribute
New Products
My Products List
My Transaction List
Manage Print PDF Header Info
Manage Fedex Shipping
My Order History

My Order History

My Orders

Click here to Download all the Invoice and Shipping Slips.
Download All Invoice Slip
Download All Shipping Slip

Order Id	Date	Order Status
<input type="text" value="Search by Order Id"/> <input type="text" value="Date From"/> <input type="text" value="Date To"/>	<input type="text" value="All"/>	<input type="button" value="Submit"/>

Order #000000004
Iphone 6s X 1
View

COMPLETE

Customer: John Doe Date: 6/27/16
Order Total- \$80.00

Order #000000003
Iphone 6s X 1
View

PROCESSING

Customer: John Doe Date: 6/27/16
Order Total- \$80.00

After click on Download option a pop-up window will open up. Here you will enter date until which you want to download shipping and invoice slip.

Shipping:

The screenshot shows a 'Download Packaging Slip' modal form overlaid on a 'My Order History' page. The modal has a title bar with a close button. It contains two date input fields: 'Date From *' and 'Date Untill *'. Callout bubbles point to these fields with the text 'Enter Date From' and 'Enter Date Untill.' respectively. At the bottom right of the modal are 'Reset' and 'Submit' buttons. A callout bubble points to the 'Submit' button with the text 'Click to download the Slips.' The background page shows a sidebar with navigation links like 'Marketplace Dashboard', 'Seller Profile', 'Create Attribution', 'New Products', 'My Products List', 'My Transaction', 'Manage Print', 'Manage FedEx', and 'My Order History'. The main content area shows an order for 'Iphone 6s X 1' with a 'View' button and a 'PROCESSING' status. A 'Shipping Slip' button is visible in the top right corner of the background page.

Invoice:

The screenshot shows a 'Download Invoice Slip' modal form overlaid on the same 'My Order History' page. The modal has a title bar with a close button. It contains two date input fields: 'Date From *' and 'Date Untill *'. Callout bubbles point to these fields with the text 'Enter Date From' and 'Enter Date Untill.' respectively. At the bottom right of the modal are 'Reset' and 'Submit' buttons. A callout bubble points to the 'Submit' button with the text 'Click to download the Slips.' The background page is identical to the one in the 'Shipping' section, showing the same sidebar, order details for 'Iphone 6s X 1', and 'Shipping Slip' button.

That is all for the **Marketplace FedEx Shipping**, still have any issue feel free to add a ticket and let us know your views to make the module better at webkul.uvdesk.com