



B2B Registration

By

Mofosys Technologies Pvt. Ltd.

Home Page

CMS homepage content goes here.

- Superuser or child user should be able to view “Sign in and Create an account” links on the homepage.
- On click on “Create an account” link the Superuser should be redirected to “Create a New Customer Account page” wherein superuser should be able to register with valid information.
- On successful registration, the superuser should get a confirmation mail to registered email id.
- On click on “Confirm your account” link, the superuser should be redirected to “My Account” page.
- On click on the Sign in link the superuser should be able to redirect to “Customer Login” page.
- Superuser or child user should be able to login as with valid credentials.
- After entering valid credentials and clicking on “Sign in” button, the Superuser or child user should be redirected to My Account page.

Test Category

 Thank you for registering with Main Website Store.

My Account

My Orders

My Downloadable Products

My Wish List

Address Book

Account Information

Stored Payment Methods

Billing Agreements

My Product Reviews

Newsletter Subscriptions

My Account

Account Information

Contact Information

Yashodha V
yashodha@mofosys.com
[Edit](#) | [Change Password](#)

Newsletters

You aren't subscribed to our newsletter.
[Edit](#)

Business Customer

Want to become B2B Customer?

[Yes](#)

Compare Products

You have no items to compare.

My Wish List

You have no items in your wish list.

Address Book [Manage Addresses](#)

Default Billing Address

You have not set a default billing address.
[Edit Address](#)

Default Shipping Address


You have not set a default shipping address.
[Edit Address](#)

[Privacy and Cookie Policy](#)

[Search Terms](#)

[Contact Us](#)

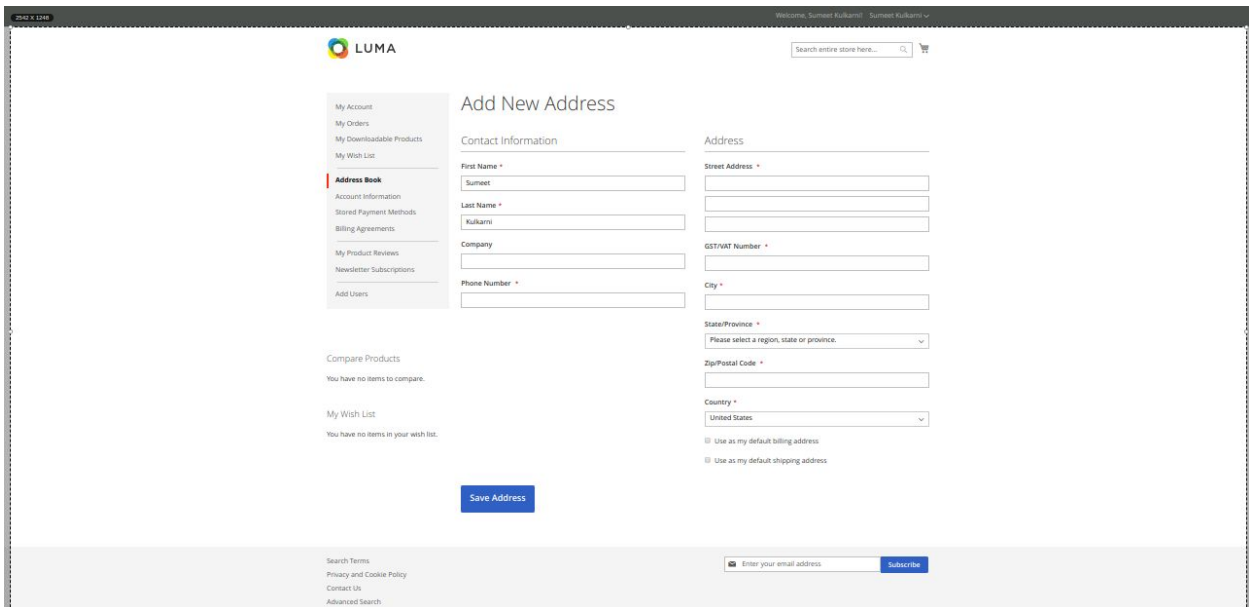
[Advanced Search](#)

 Enter your email address [Subscribe](#)

Copyright © 2013-present Magento, Inc. All rights reserved.

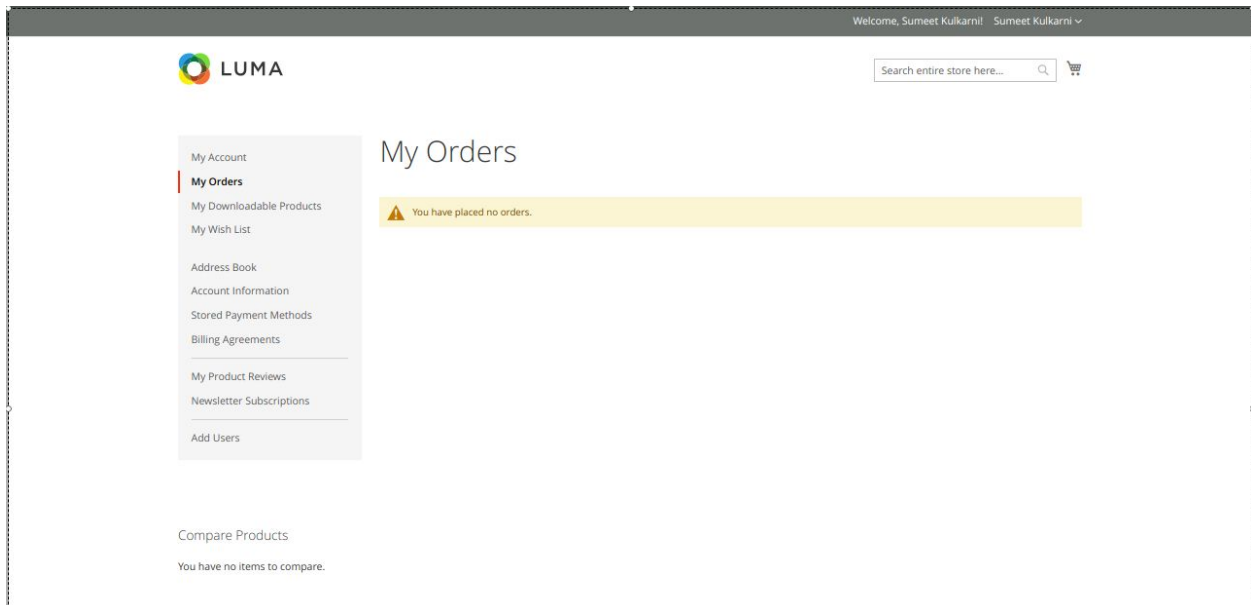
- Superuser should be able to view details like “Contact information, Want to become B2B customer option, Address book and Newsletter” on the My account page.
- Child user will be able to view details like Contact information, Address book and Newsletter” on the My account page. Child user should not be able to view “Want to become B2B customer?” option.
- Superuser should be able to edit the account information.
- Superuser should be able to edit email id and password.
- Child user should not be able to edit email id, company name and GST number.

- Superuser or child user should be able to subscribe to the newsletter by clicking on the Edit button.
- On click on “Manage Address” link, the Superuser should be redirected to “Add New Address” page.
- After filling all the required fields in the address form and clicking on the “Save Address” button, the address should be saved in the address book as “Default billing and shipping addresses”.
- Child user should be able to view billing and shipping address in his address book which was added by superuser.
- After adding the additional address the superuser should be able to make the added address as default billing and default shipping address by selecting the check box.
- After adding the additional address the child user should be able to make the added address as default shipping address by selecting the check box.

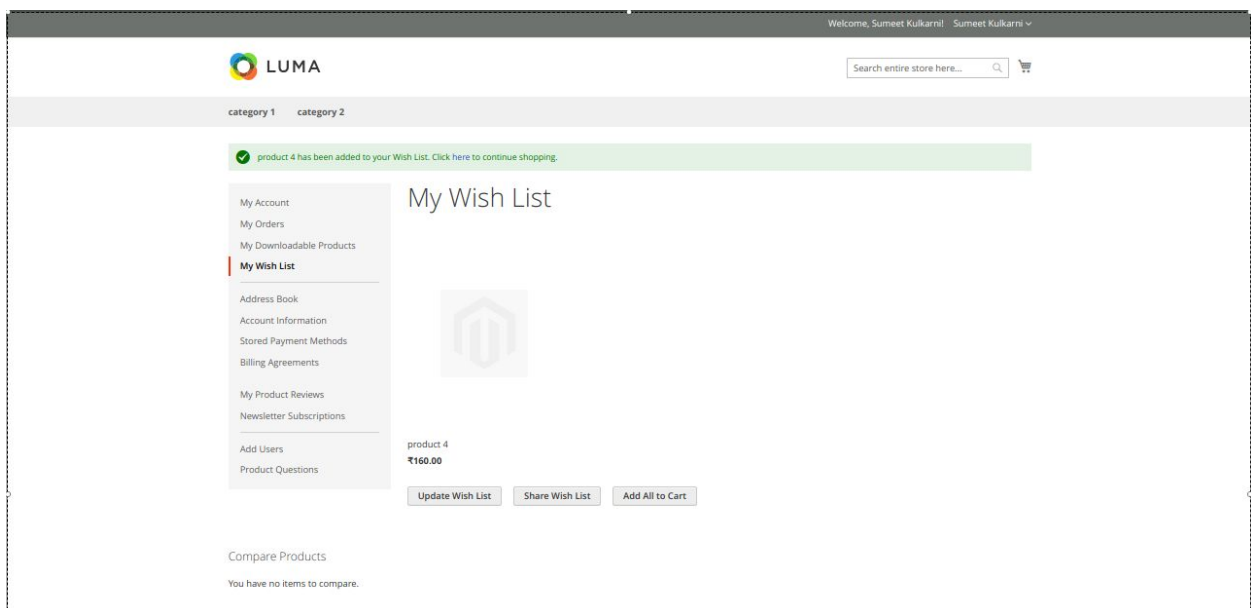


- Superuser or child user should be able to add additional address by clicking on the “Add New Address” button.
- Superuser or child user should be able to view added address in the address book.
- Superuser should be able to edit both default billing and shipping addresses.

- Child user should be able to edit only shipping address not billing address.



- Superuser or child user should be able to view all the placed orders in the My Orders section.
- The products which were added in the wishlist should be displayed in the My Wishlist page.



✓ You saved the address.

My Account
My Orders
My Downloadable Products
My Wish List

Address Book

Account Information
Stored Payment Methods
Billing Agreements

My Product Reviews
Newsletter Subscriptions

Address Book

Default Addresses

Default Billing Address

Yashu V
Eleczo
Chamrajpet
Bengaluru, Karnataka, 560065
India
T: 979898767
F: 89898
GST/VAT Number: 23AAAAA0000A1Z9

Default Shipping Address

Yashu V
Mofosys
Chamrajpet
Bengaluru, Karnataka, 560062
India
T: 9090909099
F: 990990
GST/VAT Number: 23AAAAA0000A1ZA
[Change Shipping Address](#)

Additional Address Entries

You have no other address entries in your address book.

[Add New Address](#)

Compare Products

You have no items to compare.

My Wish List

You have no items in your wish list.

[Privacy and Cookie Policy](#)

[Search Terms](#)

[Contact Us](#)

[Advanced Search](#)

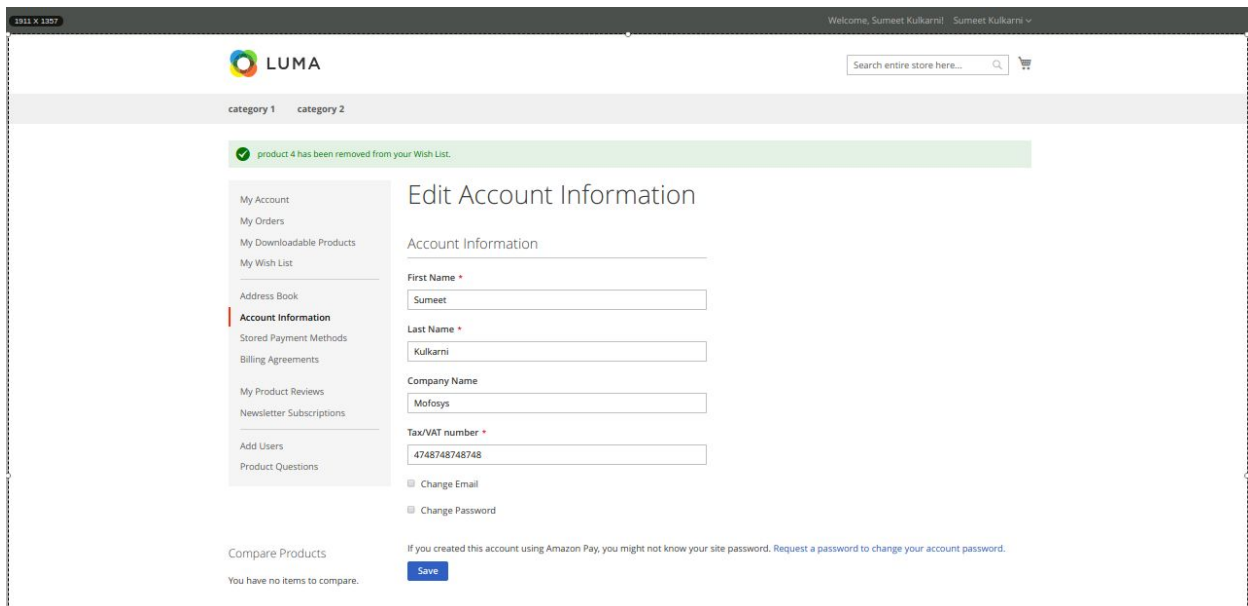
Enter your email address

[Subscribe](#)

Copyright © 2013-present Magento, Inc. All rights reserved.

- Superuser or child user should be able to view Address book link on the left navigation bar on the User dashboard.
- On click on the Address Book link, the Superuser or child user should be redirected to the Address Book page where he will be able to view “Default billing and shipping address”.
- Superuser should be able to change the billing and shipping addresses and should be able to add new address i.e., additional address in the address book.
- Child user should be able to change the shipping address and additional address.


- Superuser should be able to edit or delete the additional address in the address book.
- Child user should not be able to delete the billing and shipping address.
- Superuser should be able to save additional address as “Default billing or shipping address”.
- Child user should not be able to save additional address as “Default billing address” but he should be able to save it as default shipping address.
- Superuser or child user should be able to edit or delete the additional address in the address book.
- Super user should be able to delete the billing and shipping addresses of child customer only if superuser has assigned additional address to child customer.
- Child customer should be able to add the additional address.




The screenshot shows a web application interface for 'LUMA'. At the top, there's a navigation bar with 'category 1' and 'category 2'. Below this, a green banner states 'product 4 has been removed from your Wish List.' The main content area is titled 'Edit Account Information'. On the left, a sidebar menu lists various account options, with 'Account Information' highlighted. The main form contains fields for 'First Name' (Sumeet), 'Last Name' (Kulkarni), 'Company Name' (Mofosys), and 'Tax/VAT number' (4748748748748). There are checkboxes for 'Change Email' and 'Change Password'. A message at the bottom states: 'If you created this account using Amazon Pay, you might not know your site password. Request a password to change your account password.' A 'Save' button is at the bottom right. The footer shows 'Compare Products' and 'You have no items to compare.'

- Super user should be able to view “Account Information” link on the left navigation bar. On click on “Account Information” link the user should be redirected to “Edit Account Information” page where he should be able to view First name, Last name, Company name, Tax/Vat number, Email ID and Password.

1913 X 1183
Welcome, Vinay Kumar! Vinay Kumar





category 1
category 2

My Account
My Orders
My Downloadable Products
My Wish List
Address Book
Account Information
Stored Payment Methods
Billing Agreements
My Product Reviews
Newsletter Subscriptions
Product Questions

Edit Account Information

Account Information

First Name *

Last Name *

☐ Change Email
☐ Change Password

If you created this account using Amazon Pay, you might not know your site password. [Request a password to change your account password.](#)

Save

Compare Products

You have no items to compare.

My Wish List

You have no items in your wish list.

My Account
My Orders
My Downloadable Products
My Wish List
Address Book
Account Information
Stored Payment Methods
Billing Agreements
My Product Reviews
Newsletter Subscriptions
Product Questions

Edit Account Information

Account Information

First Name *

Last Name *

☐ Change Email
☐ Change Password

If you created this account using Amazon Pay, you might not know your site password. [Request a password to change your account password.](#)

Save

Compare Products

You have no items to compare.

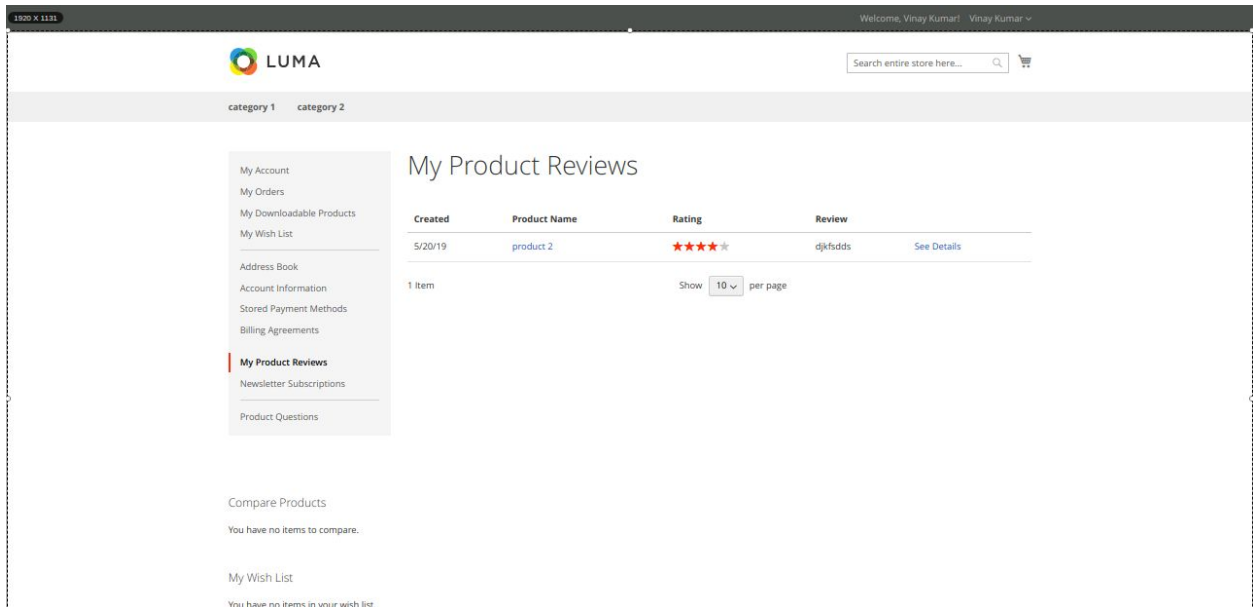
My Wish List

You have no items in your wish list.

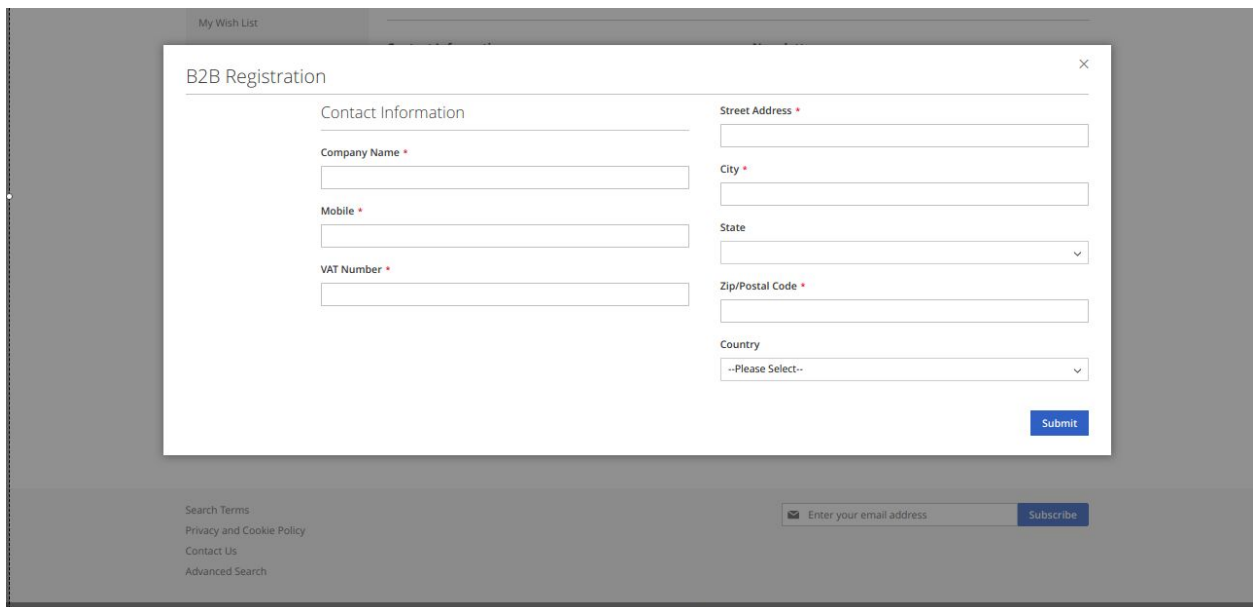
Search Terms
Privacy and Cookie Policy
Contact Us
Advanced Search

Subscribe

- Super user should be able to edit First name, Last name, Company name, Tax/Vat number and Password.

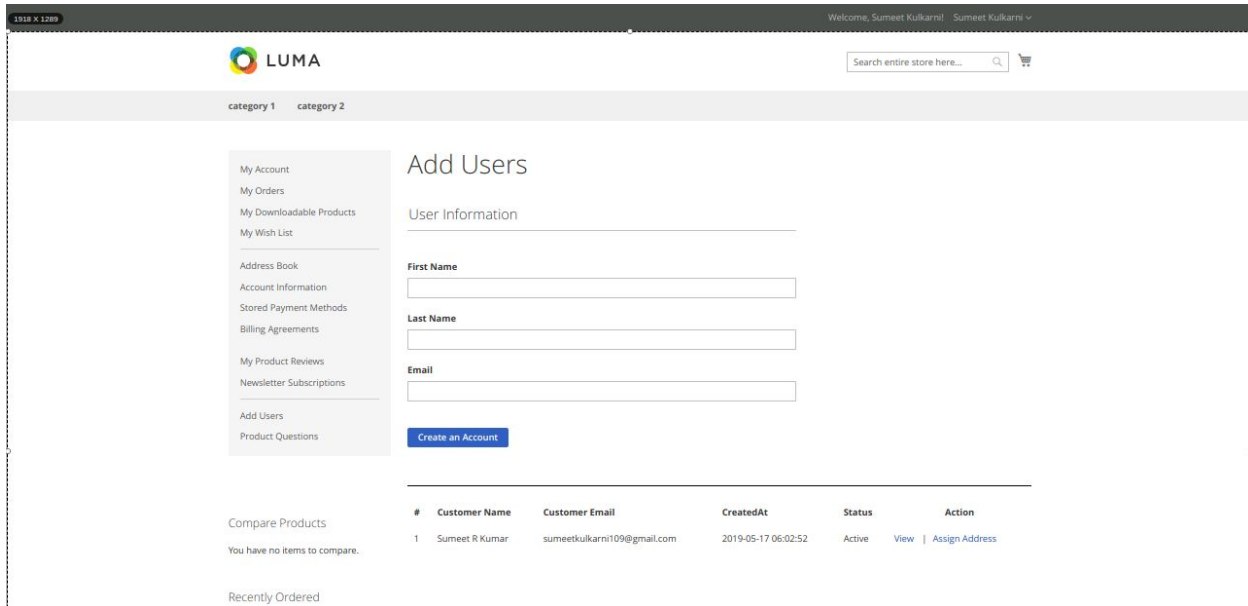


- Superuser or child user should be able to view product reviews in the My Product Reviews page.



- On click on “Want to become B2B customer? Yes” link the user should be able to view a “B2B registration” form.

- After filling all the required fields and clicking on the “Submit” button, the user should become Super user.
- Super user should be able to view “Add Users” link on the My Account page.



1918 X 1289

Welcome, Sumeet Kulkarni! Sumeet Kulkarni

LUMA

category 1 category 2

My Account
My Orders
My Downloadable Products
My Wish List
Address Book
Account Information
Stored Payment Methods
Billing Agreements
My Product Reviews
Newsletter Subscriptions
Add Users
Product Questions

Add Users

User Information

First Name

Last Name

Email

Create an Account

Compare Products
You have no items to compare.

#	Customer Name	Customer Email	CreatedAt	Status	Action
1	Sumeet R Kumar	sumeetkulkarni109@gmail.com	2019-05-17 06:02:52	Active	View Assign Address

Recently Ordered

- On click on “Add Users” link, the super user should be redirected to “Add Users” page wherein he should be able to view first name, last name, Email and Create an account.
- After filling all the required fields and clicking on the “Create an account”, the super user should be able to view a success message i.e., “Customer has been created successfully...!”
- After adding the child user, the child user should get a confirmation email to his mail id with password.
- Child customer should be able to login with added email id and password by super user.
- Superuser should be able to view “Edit” button in front of child customer details to edit the basic information.
- On click on “Edit” button, the super user should be able to view “B2B Registration” popup wherein he should be able edit First name, Last name and Email.

Account Information

B2B Registration

First Name

Sumeet

Last Name

R

Email

sumeetkulkarni109@gmail.com

Submit

Compare Products

You have no items to compare.

#	CUSTOMER NAME	CUSTOMER EMAIL	CREATED	STATUS	ACTIONS
1	Sumit K	kulkarnisumeet711@gmail.com	2019-05-20 09:29:02	Active	View Assign Address
2	Sumeet R	sumeetkulkarni109@gmail.com	2019-05-20 09:39:39	Invited	View Assign Address Edit

Recently Ordered

product 4

Add to Cart View All

My Wish List

You have no items in your wish list.

Search Terms

Privacy and Cookie Policy

Contact Us

Advanced Search

Enter your email address

Subscribe

- Superuser should be able to view “View button” in front of child customer details. On click on the view button superuser should be redirected to Child Customer Details page.
- The super user should be able to view Contact information and Address book of the child customer on the child customer details page.

LUMA

Search entire store here...

category 1 category 2

My Account

My Orders

My Downloadable Products

My Wish List

Address Book

Account Information

Stored Payment Methods

Billing Agreements

My Product Reviews

Newsletter Subscriptions

Add Users

Product Questions

Child customer Details

Account Information

Contact Information

Sumit K

kulkarnisumeet711@gmail.com

Address Book

Default Billing Address

Sumit K

MofoSYS

#172, 45th main, 34th cross, srinivasnagar

Banglore, Gujarat, 758874

India

T: 8088804104

VAT: 4748748748748

Delete Billing Address

Additional Address Entries

Default Shipping Address

Sumit K

MofoSYS

#172, 45th main, 34th cross, srinivasnagar

Banglore, Gujarat, 758874

India

T: 8088804104

VAT: 4748748748748

Delete Shipping Address

Compare Products

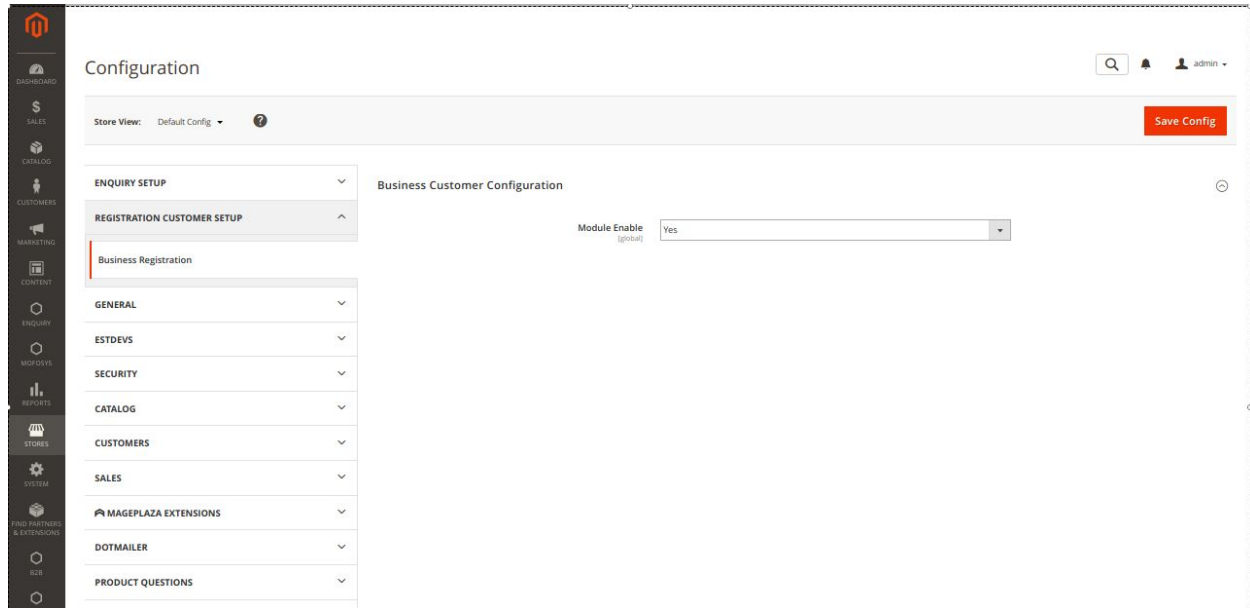
You have no items to compare.

My Wish List

You have no items in your wish list.

You have no other address entries in your address book.

Admin Panel :



- Admin should be able to enable or disable the B2B module by navigating to Stores>>configuration>>Registration customer setup>>Business registration>>Module Enable>>Yes or No
- If admin enables the module then the general customer should be able to view “Want to become B2B customer link” on the customer dashboard.
- If admin disables the module then the general customer should not be able to view “Want to become B2B customer link” on the customer dashboard.

Customers

Search by keyword

10 records found

100 per page

ID	Name	Email	Group	Phone	Country	State/Province	Customer Since	Web Site	Confirmed email	Account Created In	Tax/VAT Number	Company	Action	Customer Type	Status	GST/Vat Id
31	raju raju	raju@mofosys.com	General				May 10, 2019 11:26:16 AM	Main Website	Confirmed	Default Store View			Edit			
40	Vinay Kumar	vinaytaylor1@gmail.com	General				May 17, 2019 10:59:28 AM	Main Website	Confirmed	Default Store View			Edit			
41	Vinay Kumar	vinay.er@mofosys.com	General	09809809899	India	Andhra Pradesh	May 17, 2019 11:03:04 AM	Main Website	Confirmed	Default Store View		mofosys	Edit			
39	Sumeet Kulkarni	sumeet@mofosys.com	General	8088804104	India	Gujarat	May 17, 2019 10:54:31 AM	Main Website	Confirmed	Default Store View	4748748748748	Mofosys	Edit	B2B Customer		
43	Sumit K	kulkarnisumeet711@gmail.com	General	8088804104	India	Gujarat	May 20, 2019 2:59:02 PM	Main Website	Confirmed	Default Store View	4748748748748	Mofosys	Edit	Child Customer	Active	
44	Sumeet R	sumeetkulkarni109@gmail.com	General	8088804104	India	Gujarat	May 20, 2019 3:09:39 PM	Main Website	Confirmed	Default Store View	4748748748748	Mofosys	Edit	Child Customer	Invited	
14	sonali sinha	sonali.sinha@mofosys.com	General	9755143769	India	Karnataka	May 6, 2019 12:24:20 PM	Main Website	Confirmed	Default Store View			Edit			
7	santhosh kumar	santosh.ca@mofosys.com	General	9966265325	India	Tamil Nadu	Apr 22, 2019 3:07:47 PM	Main Website	Confirmed	Default Store View		mofosys	Edit	B2B Customer		

- The admin should be able to view all the customer like B2B customers, General customers and child customers in the customers>>All customers tab.

Sumeet Kulkarni

Back Delete Customer Reset Create Order Reset Password Force Sign-In Save and Continue Edit Save Customer

CUSTOMER INFORMATION

Child Customers

#	Customer Name	Customer Email	CreatedAt	Status
1	Sumit K	kulkarnisumeet711@gmail.com	2019-05-20 09:29:02	Active
2	Sumeet R	sumeetkulkarni109@gmail.com	2019-05-20 09:39:39	Invited

Customer View

Account Information

Addresses

Orders

Billing Agreements

Newsletter

Product Reviews

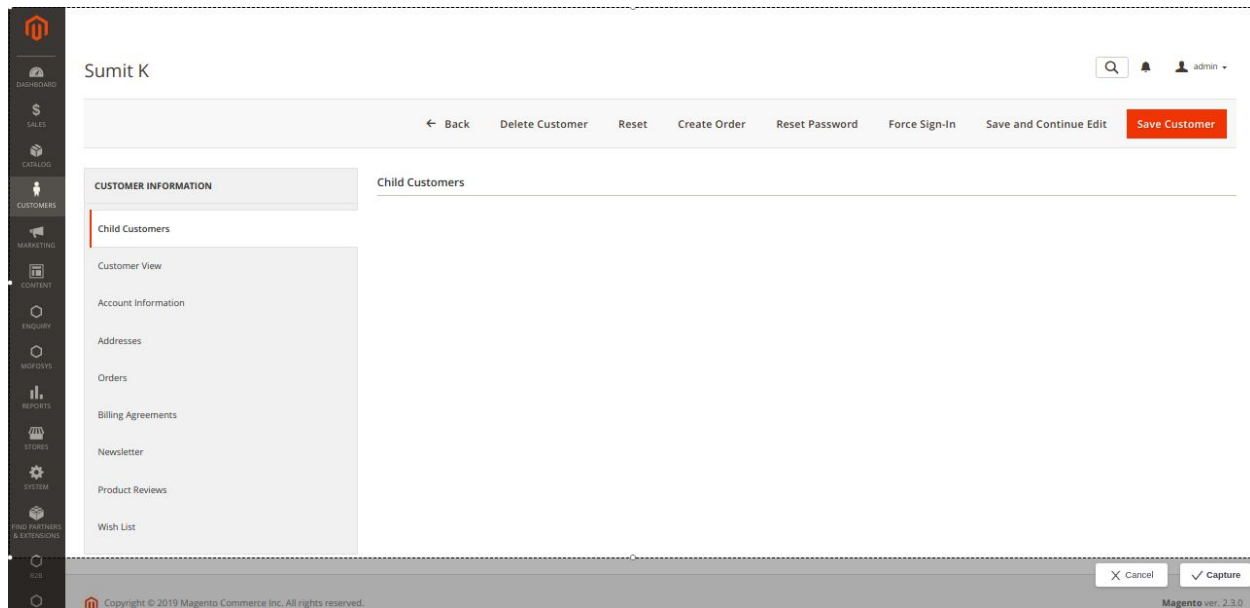
Wish List

Copyright © 2019 Magento Commerce Inc. All rights reserved.

Cancel Capture

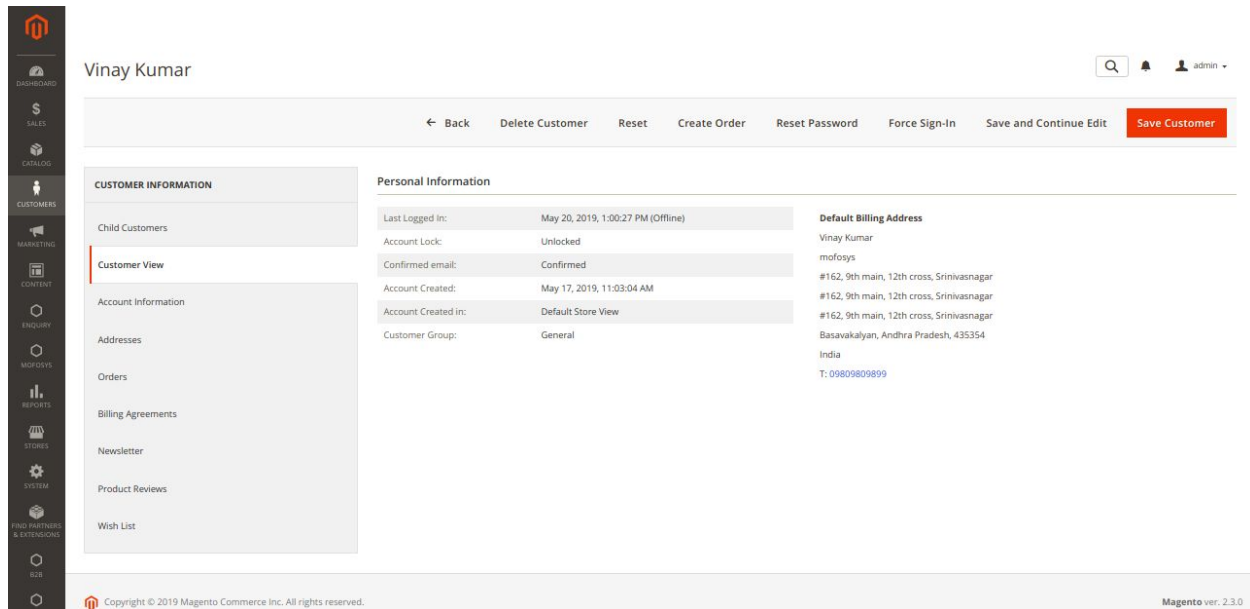
- On click on the Edit button of B2B customer, the admin should be redirected to customer information page wherein admin should be able to view “Child customer details”.
- On click on “Customer View” link the admin should be able to view “Personal Information” of B2B customer

- On click on Account information link the admin should be able to view Account information of B2B customer
- On click on Addresses link the admin should be able to view the address which was added by B2B customer.
- On click on “Orders” link the admin should be able to view the orders placed by B2B customer
- On click on “Product Reviews” link the admin should be able to view reviews were given by the B2B customers
- On click on “Wishlist” link the admin should be able to view the products added by B2B customer.



- On click on the Edit button of child customer, the admin should be redirected to customer information page.
- On click on “Customer View” link the admin should be able to view “Personal Information” of child customer.
- On click on Account information link the admin should be able to view Account information of child customer
- On click on Addresses link the admin should be able to view the address which was added by child customer

- On click on “Orders” link the admin should be able to view the orders placed by child customer
- On click on “Product Reviews” link the admin should be able to view reviews were given by the child customer
- On click on “Wishlist” link the admin should be able to view the products added by child customer



The screenshot shows the Magento Admin interface. On the left is a sidebar with navigation links: DASHBOARD, SALES, CATALOG, CUSTOMER, MARKETING, CONTENT, ENQUIRY, MOFOSYS, REPORTS, STORES, SYSTEM, and PARTNERS & EXTENSIONS. The main content area is titled 'Vinay Kumar' and includes a search bar and a user profile dropdown. Below this is a toolbar with buttons: Back, Delete Customer, Reset, Create Order, Reset Password, Force Sign-In, Save and Continue Edit, and a red 'Save Customer' button. The page is divided into two main sections: 'CUSTOMER INFORMATION' on the left and 'Personal Information' on the right. The 'CUSTOMER INFORMATION' section has a sidebar with links: Child Customers, Customer View (highlighted), Account Information, Addresses, Orders, Billing Agreements, Newsletter, Product Reviews, and Wish List. The 'Personal Information' section contains a table with the following data:

Personal Information	
Last Logged In:	May 20, 2019, 1:00:27 PM (Offline)
Account Lock:	Unlocked
Confirmed email:	Confirmed
Account Created:	May 17, 2019, 11:03:04 AM
Account Created in:	Default Store View
Customer Group:	General

To the right of the table is the 'Default Billing Address' section, which lists the following details:

- Name: Vinay Kumar
- Company: mofosys
- Address: #162, 9th main, 12th cross, Srinivasnagar
- City: #162, 9th main, 12th cross, Srinivasnagar
- State: #162, 9th main, 12th cross, Srinivasnagar
- Country: Basavakalyan, Andhra Pradesh, 435354
- India
- Phone: T: 00800800899

At the bottom of the page, there is a footer with the text 'Copyright © 2019 Magento Commerce Inc. All rights reserved.' and 'Magento ver. 2.3.0'.

- On click on the Edit button of general customer, the admin should be redirected to customer information page.
- On click on “Customer View” link the admin should be able to view “Personal Information” of general customer.
- On click on Account information link the admin should be able to view Account information of general customer
- On click on Addresses link the admin should be able to view the address which was added by general customer
- On click on “Orders” link the admin should be able to view the orders placed by general customer
- On click on “Product Reviews” link the admin should be able to view reviews were given by the general customer



- On click on “Wishlist” link the admin should be able to view the products added by general customers.

#000000037



 admin

[Back](#)
[Cancel](#)
[Send Email](#)
[Hold](#)
[Invoice](#)
[Ship](#)
[Reorder](#)
[Edit](#)

ORDER VIEW

Information

Invoices

Credit Memos

Shipments

Comments History

Order & Account Information

Order # 000000037 (The order confirmation email is not sent)

Order Date May 17, 2019, 11:08:34 AM
 Order Status Pending
 Purchased From Main Website
 Main Website Store
 Default Store View
 Placed from IP 127.0.0.1

Account Information [Edit Customer](#)

Customer Name Yashu V
 Email yashu.v1995@gmail.com
 Customer Group General
 Date of Birth May 1, 2019
 Tax/VAT Number 67890
 Gender Female

Address Information

Billing Address [Edit](#)

Yashu V
 Eleczo
 Chamrajpet
 Bengaluru, Karnataka, 560065
 India
 T: 979898767
 F: 89898
 GST/VAT Number: 23AAAAA0000A129

Shipping Address [Edit](#)

Yashu V
 Child Shipping Company
 Child Shipping Street
 Begaluru, Karnataka, 560098
 India
 T: 9006523625
 F: 78945
 GST/VAT Number: 53AAAAA0000B1YA

Payment & Shipping Method

Payment Information

Check / Money order
 The order was placed using INR.

Shipping & Handling Information

Flat Rate - Fixed ₹5.00

Items Ordered

Product	Item Status	Original Price	Price	Qty	Subtotal	Tax Amount	Tax Percent	Discount Amount	Row Total
Test Product SKU: Test001	Ordered	₹100.00	₹100.00	Ordered 1	₹100.00	₹0.00	0%	₹0.00	₹100.00

Order Total

Notes for this Order

Status

Pending

Comment

☐ Notify Customer by Email

☐ Visible on Storefront

Submit Comment

Order Totals

Subtotal	₹100.00
Shipping & Handling	₹5.00
Grand Total	₹105.00
Total Paid	₹0.00
Total Refunded	₹0.00
Total Due	₹105.00



- The admin should be able to view all the orders placed by B2B customers, child customer and general customers in the Sales>>Orders section.
- On click on the View button which present in the order section, the admin should be redirected to Order overview page wherein admin should be able to view order details, billing and shipping addresses, items ordered and order totals.
- On click on Invoices link, the admin should be redirected to invoices section wherein he should be able to view created invoices.
- On click on Shipment link, the admin should be redirected to Shipment section wherein he should be able to view created Shipment.